### Welcome to the Year 3 Meet the Teacher Meeting September 2024



#### **Year 3 Teachers**













Miss N Lakhani Miss M Shameem

**Mrs M Selby** 


Ms L Aid

Ms K Amar

**Mrs E Hill** 


#### Year 3 Learning Support Assistants





Ms A Kamaei

**Mrs A Attwell** 



Ms K Chandegra



# **Our Values**

learners today, leaders tomorrow

#### Honesty

We are honest with ourselves and others

#### Generosity

We are generous in our words and actions

#### Resilience

We are resilient to the challenges we face daily

#### Responsibility

We take responsibility for our learning, our behaviour and the choices we make

#### Aspiration

We continually strive to be the best we can be

#### Respect

We show respect for those around us, the diversity of our community and for our environment At Whitchurch we have **six core values** which we underpin in **everything we do** . They are covered in weekly assemblies, linked to our behaviour rewards, star assemblies and regularly interwoven into our teaching.

We expect everyone in our community to share these values.

## **Attendance and Punctuality**

Plina 2 School and NUIS

- Daily attendance at school is of the **utmost importance**.
- Please ensure that your child is always on time:
  - The school gates open at 8:35am
  - We expect all Year 3 children to be in their classroom by 8:55am
- Please do not book holidays during term times these will not be approved and your child will have these days recorded as unauthorised.
- As much as possible, please ensure you book appointments outside of school day.



#### Morning drop off:

Children should be dropped at either main gate or Marsh Lane which are opened at **8.35am**. We have a 'soft start' which means children can arrive from **8.35am until 8:55am** when the gates are locked. After that time children are registered as late and should report to the main school office.

nitch

School ar

#### Afternoon collection;

Learning time finishes at **3.25pm** and parents/carers need to wait patiently at the patio door. Sometimes it might be a few minutes later. If you want to speak to the teacher please wait until we have dismissed all other children (the handing over of children is our priority at the end of the day).



## **Booking School Meals**

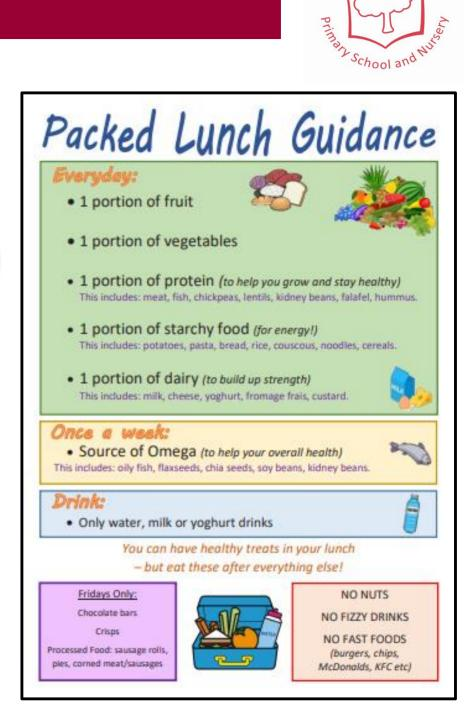
We strongly recommend a hot school meal in the middle of the day. Children are supported in the hall and we ensure they are encouraged to eat and **try new things**.

School meals are booked for the **full half term** through **parent pay**. Reduced the price this year to **£2 per meal** to support families.

Lunch bands: Each child with a hot school meal is provided with a coloured band to indicate their meal choice: Red: meat and fish option; Green: vegetarian options; Yellow: vegan or alternative option

#### Packed lunches are discouraged for a number for reasons;

- Difficult to ensure a **healthy balance** of all the essential food groups.
- We have a number of children with extremely serious allergies and have to be strict about the food coming into school.
- More difficult for us to **monitor what children are eating.**
- We may replace any packed lunch that is not compliant with our lunch policies (we will of course advise parents of our concerns).



Nhitchu

## **Key Information: School Uniform**

- We ask that your child always has on a clean uniform.
- Red sweatshirt or cardigan (with or without school logo)
- White polo shirt (with or without school logo)
- Dark grey trousers, skirt or pinafore dress / red and white dress for the summer
- Smart black school shoes.
- Shirts should be tucked in **at all times.**
- If your child has shoe laces for either their school shoes or PE shoes, please ensure you are teaching them how to tie them if they do not know already.
- Please ensure all uniform and PE items are labelled so they can be easily identified.





## **Key Information: Physical Education**

### <u>PE kits</u>

#### Children come to school in their P.E. kit:

- Coloured t-shirt (with or without school logo) depending on team colour
- Black shorts
- Grey sweatshirt outdoors
- Grey tracksuit bottoms outdoors
- Black plimsolls or black trainers
- White or grey socks
- PE bag (with or without school logo
- No jewellery

### Autumn 1 PE Days

**<u>3NL:</u>** Tuesday (Indoor P.E) and Wednesday (Outdoor P.E.)

<u>3SH:</u> Wednesday (Outdoor P.E) and Thursday (Indoor P.E.)

**<u>3SM</u>: Monday** (Indoor P.E) and **Wednesday** (Outdoor P.E.)

**<u>3LA:</u>** Monday (Indoor P.E) and Wednesday (Outdoor P.E.)



unitchu,

## **Key Information: Reading at Home**

### **Reading at home**

Children are expected to read at least **20 minutes** of their reading book each evening; if children do not manage it one evening, they should read extra pages on other evenings.

**<u>Reading records:</u>** Reading books are changed and reading records are checked by an adult regularly throughout the week. Please can you **sign your child's reading record** to indicate your child has read each day.





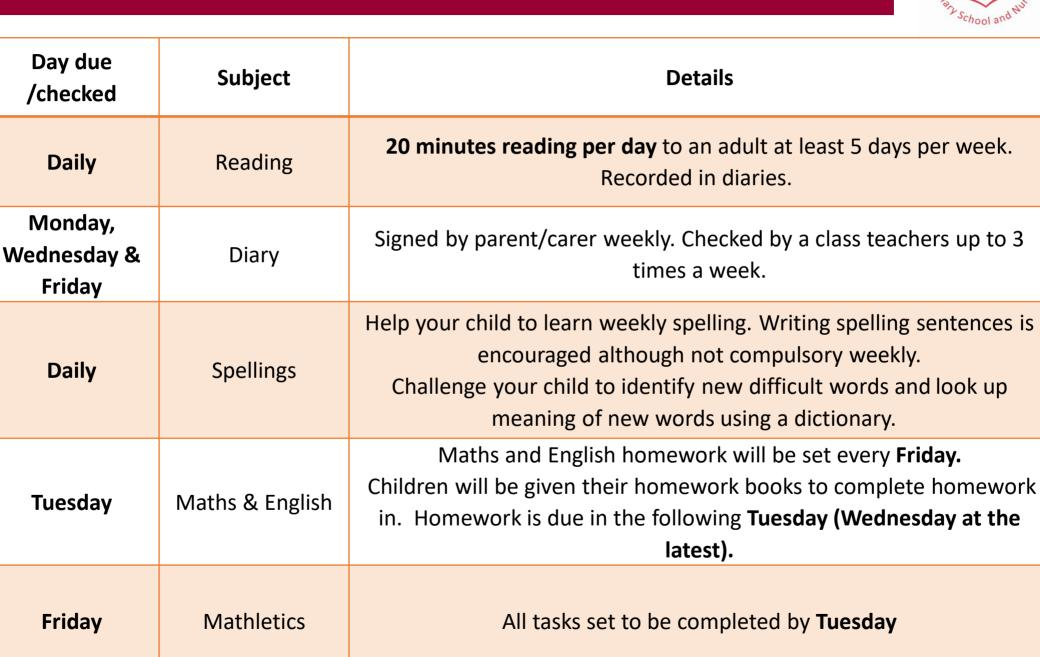
## **Key Information - Diaries**



Please encourage your child to be responsible and independent. They need to have their diaries on a Monday morning. This needs all the evidence of reading and to be signed **by an adult**.

Diary & Weekly Planner - September 2022	Thursday 8 remember International Providence of the second	Reading book and pages. Signed by an adult daily
Tuesday 6 accounter- Reading The Week Jusion - Record I learnt that there are droughts across the UK in places such as parts. There are also more (and boosters coming up for elders	Teiday     9     Recenter       Reading     Mindpull Me     -       Record     -     -       I     read     the pist chapter       I     read     the pist chapter       I     read     the pist chapter       I     tread     the pist chapter       I     tread     the pist chapter       I     but not to arcept everything use     bullying       I     bullying     Borburn	igned by an adult
Wednesday 7 Remainder Restelling The Weak Junior - Record I distibut the part where not I distibut the part where not many people are helping helpings from going extents.	Student Stansture Duja K Hughu Dur	

## **Key Information: Home Learning**



Nhitchu,

## **Key Information: Spellings**

- For the first weeks of Autumn 1 the children will review and will be tested on their Year 2 common exception words.
- The children will be taught various strategies that focus on how to learn and remember the spellings of different words.
- From Autumn 2 onwards the children will then be introduced to Year 3 spelling words which will be sent home and will tested on in school once a week.
- Please can you ensure the children are practicing these spellings everyday.
   The children can choose to practice these using some of the strategies they have learnt at school.





## **Key Information**

Book bags – they should come into school everyday.

**Children should not be bringing**: gadgets, smart watches or phones.

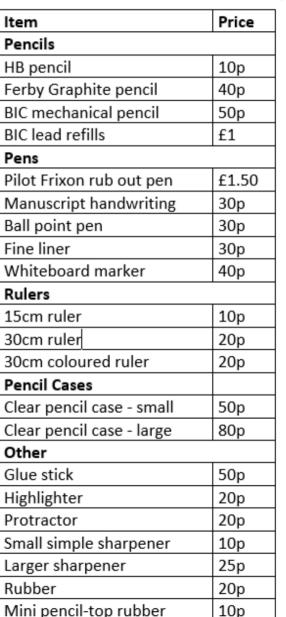
**No party bags / food** – if a child has birthday we will of course mark it and perhaps read their favourite e-book/ sing happy birthday but we **never give out food or party bags**.

**Stationary: In Year 3 should be bringing in their own stationary**. All children are expected to bring:

- A small pencil case
- Writing pen
- 2 pencils
- Pencil sharpener
- 30cm clear ruler
- Glue stick

- Green pen
- Colouring pencils
- Dry wipe board pen

Stationary shop	
prices:	





### Year 3 Curriculum



At Whitchurch, we plan a personalised and interesting curriculum which centres around your and hur

child. This half term our key topic across the curriculum is Values in Action.

This topic interlinks across the different subject to help the children make links between their knowledge and skills and also focuses on the school's core values.

A copy of Year 3's overall curriculum map and Autumn 1 Medium Term Plan can be found on the school website.



• 🕜 | Our School | Our Learning | Parents & Community | Enrichment | Contact

Year 3 times tables learning. Children are expected to learn multiplication facts for the 3, 4 and 8 times tables and to use practical and written methods to multiply and divide two-digit numbers (for example, 15 x 4). Children can use Times Tables Rockstars or Mathletics to support with their learning of their times tables.

#### Autumn 1 Curriculum

Our topic this half term is Values in Action

A Year 3 Curriculum Overview

B Year 3 Curriculum Plan - Autumn 1 2024

C Year 3 Curriculum News - Autumn 1 2024



## Year 3 Curriculum



- Please take the time to read through the Year 3 Curriculum newsletter which was sent out to parents and carers via School Spider. The curriculum newsletter is sent out at the end of every half term.
- Within the newsletter it highlights the cross curricular links made within this topic, what key
  areas we will be covering and suggestions to support learning at home. It also provides key
  dates and information of any upcoming events for Year 3.
- Please also take the time to visit the school website where you can find our Year 3 Medium and Long term plan summarizing what we will be covering over this half term.

This half term our topic is: Values in Action English Read as writers: Using our reading books look at features used by writers to add description and inpact. Qarepettion, similes, short sentences. Berview the grammal learning Var2 including	Humanities & Arts Geography: The United Kingdom (Map Skills) • Name and loate UK counties, cities, regions and seas. • Explore the human and physical features of the UK identifying different landscapes. Design and Technology: Cooking and Nutrition • Explain where different foods come from around the world	Science: Animals including Humans • To know the purpose of the human skeleton and the main bones in the skeleton. • To know the stark to about concerns and			Year 3 Medium Term Plan Values in Action						
<ul> <li>different sentence types, adjectives, verbs, nouns and adverbs. Creating simple sentences and extending them with conjunctions.</li> <li>We will end the half term by writing a fact file about an endangered animal.</li> </ul>	<ul> <li>To design a puff pastry tart using seasonable fruits and vegetables.</li> <li>To develop our cutting and peeling skills.</li> </ul>	have no skeleton (worms, slugs) and animals that have an exoskeleton (insects).	children-safe/online-safety/talking-child-online- safety/		Week 1 W/B: 2.9.24	Week 2 W/B: 9.9.24	Week 3 W/B: 16.9.24	Week 4 W/B: 23.9.24	Week 5 W/B: 30.9.24	Week 6 W/B. 7.10.24	Week 7 - 8 W/B: 14.10.24 W/B: 21.10.24
Supporting children at home: • Please read <u>every day</u> with your child. Discuss the story and theme of the book.	Music Read rhythmic notation Accompany songs with rhythmic outpool, Compose own rhythmis based on spoken phrases Supporting children at home:	Efficient methods for mental addition and subtraction, using concrete resources and different representation. Understanding place value to 1000 Using known facts to support measurement and converting between m and cm and mm. Supporting children at home: Practise counting forwards and backwards u up	<ul> <li>Indoor: To develop the basic skills of rolling, jumping and balancing in gymnastics.</li> <li>Outdoor: To develop the fundamental skills of balancing, muning and balancing in gymnastics.</li> <li>Outdoor: To develop the fundamental skills of balancing, muning and skipping.</li> <li>To identify areas of strength and development in regards to your sporting abilities.</li> <li>Supporting children at home:</li> <li>Find a safe space and practise balancing on a beam or straight line. Increase strainin by</li> </ul>	Events / Info	<b>STAFF INSET</b> : 2.9.24 & 3.9.24		Pupil progress meetings		1.10.24 3NL and 3LA – London Transport Museum 2.10.24 – 3SH and 3SM – London Transport Museum		22.10.24 & 23.10.24 - Parents Evening
Reading (core texts)  Explore a range of short books related to the Whitehurch Values. Read as readers: Explore the themes and relate them to other books with similar themes.	Geographical: Discuss the human and physical features of the world whility you are out and about     Design and technology: Look at the packing of your fruits and vegetables to see where they come from, from around the world.     Text			<b>English</b> Our School Values	Transition tasks & Group Work – Communication and collaboration. Introducing Handwriting practice.	Generosity & Kindness Different sentence types. Editing sentences and correcting punctuation.	Resilience Identifying nouns in a sentence. Plural and singular. Using determiners.	Honesty Adding adjectives to simple sentences. Expanded noun phrases. Challenge – similes.	Respect Conjunctions – and, but, because. Challenge – when, if, so	Responsibility Features of a fact file.	Aspiration Exploring fact files. Extended writing – animal fact file.
PSHE: Being me in this world • Identifying positive things about me. • Recognising my emotions and dealing with worries. • Making sensible choices and facing challenges. Supporting children at home:	Religious Education         • To identify and learn about Hindu values using various traditional stories.         Supporting children at home:         • Read about Hinduism at your local library.	French      Learning vocabulary linked to school items     Revising colours and learning about adjectives     agreement (macculine and ferminine)     Learning about the verb to have in the first,     second and third person      Supporting children at home:	Events and Enrichment • 1.10.24 – 3NL and 3LA trip to London Transport Museum 2.10.24 – 35M and 33H trip to London Transport Museum • 22.10.24 & 23.10.24 – Parent's evening	<b>Spelling</b> Revision of year 2 spelling rules.	high frequency words KS1 Partner practice sessions.	Assessment – high frequency words KS1 Where to write incorrect words so you can re-learn them.	Syllables – division of words into syllables and recognising which syllable is stressed.	Adding gc and ggt to adjectives where no change is needed to the root word. – Creating comparative and superlative adjectives.	Adding suffixes beginning with consonants. – ment, ness. Creating nouns. - Words ending in į.	Adding suffixes beginning with consonants. – إلى less. Creating adjectives.	Year 2 homophones - revision
Have a worry jar at home to share and talk about their everyday worries.     Peace discuss with your rhild the consequence of their actions. Help them to see that there are other more sensible choices.	<ul> <li>Ask a Hindu friend or neighbour questions about their religion.</li> </ul>	Visit: www.french-games.net/frenchgames/mix- and-match		Reading	One to one, paired reading activities (assessment)	One to one, paired reading activities (assessment)	One to one, paired reading activities (assessment)	One to one, paired reading activities (assessment)	Reading assessment	Retrieval (Note: this fits with the English work on fact files).	One to one, paired reading activities (assessment)

## Year 3 Curriculum

Plina 2 school and Nutro

<u>Class timetables</u>: Below is an example of our weekly class timetables. These can be found on the school website under the Year 3 year group page.

- This provides you're an in depth look the different subjects covered throughout the week and also indicates key days and times when subjects such as PE take place.
- These are updated every half term.

#### <u>Books</u>

Children are provided with a range of different subject books to record their everyday learning.

These are:

English - Yellow

Maths - Blue

Curriculum – (Geography, History PSHE

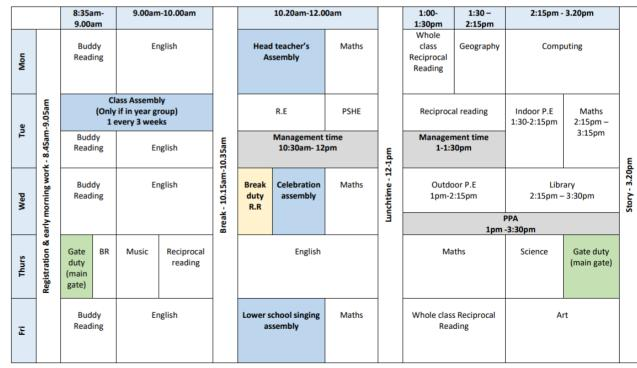
and R.E) - Red

Science - Green

Reciprocal Reading - Yellow (small)

General Work book - orange

Home Learning - Purple



### 3NL Timetable – Autumn 1 2024

## Year 3 Enrichment

This year, Year 3 are excited to announce a range of exciting activities and trips that will be taking place across the year.

Details for each of these activities will sent out closer to the time. It is important that all parents and carers fill in the required details on time and complete their payments using ParentPay.

### Trips/ Activities we offer this year:

- Autumn 1: London Transport Museum (linked to Geography)
- Autumn 2: Stone Age workshop (linked to History)
- Spring 1: Rock Up Rock Climbing (linked to Science and Geography)
- **Spring 1:** Roman Day (linked to key topic The Romans)
- Spring 2: VR Volcano workshop TBC (linked to key topic Natural Disasters)
- **Summer 1:** Visit to Kenton Temple (linked to Religious Education)
- Summer 2: Visit to Canons Park (linked to Art and Science)
- **Summer 2**: Visit to St Albans Verulamium (linked to History)





### **Parent Volunteers**



We feel that the involvement of parents in children's education is vital and we encourage active participation in many ways. In whatever way parents offer their time, we are always extremely grateful. There are many different ways in which parents can help in school – These include:

- Helping with literacy (typically listening to children read)
- Helping with numeracy
- Sharing your professional skills (for example, if you're a doctor, you might go in to talk to a class whose topic is healthy living)
- Helping with classroom activities such as cookery
- Helping on school trips

If you are interested in volunteering, please contact the school office.



### **Contacting Teachers**



We are always happy to talk to you about your child. Parents can **email or phone the school office**. Contact the **Year team leader** or the easiest way is to **see the teacher at the end of the school day**. If teachers don't have time or more time is needed they will happily arrange an alterative time for you to come and talk .

#### **Communication**

- Remember to read the **weekly newsletter**
- Important dates and updates are posted on the school website please check regularly
- Download the **School Spider app** to receive important messages and updates

#### **Important**: Please tell us any change of details of people collecting your child

#### CONTACT

Whitchurch Primary School and Nursery Wemborough Road, Stanmore, Middlesex, HA7 2EQ

School Office | 020 8951 5380 office@whitchurchprimary.harrow.sch.uk

## **School Contact**

#### Contacts

You can contact us via appointments made through the office, phone call appointments or via email.

Nhitchur

### Year 3 Leader (Miss N Lakhani) nlakhani@whitchurchprimary.harrow.sch.uk

stezel@whitchurchps.co.uk

Ms R Inniss (Headteacher)	head@whitchurchps.co.uk	Mrs B Solanki (Year 4 Leader)	bsolanki@whitchurchps.co.uk	
Mr M Thompson-Lawrie (Deputy Headteacher)	deputy@whitchurchps.co.uk	Mrs S Khan (Year 5 Leader)	skhan@whitchurchps.co.uk	
		Miss H Hogberg (Year 6 Leader)	hhogberg@whitchurchps.co.uk	
Mrs D Qudsiyeh (Assistant Headteacher for Inclusion)	sendco@whitchurchps.co.uk	Mrs N Chikhlia (Family Liaison)	nchikhlia@whitchurchps.co.uk	
Miss N Ward (Assistant Headteacher for Early Years)	nward@whitchurchps.co.uk	Mrs E Leutfeld (Director of Music) Music Department	eleutfeld@whitchurchps.co.uk music@whitchurchprimary.harrow.sch.uk	
Miss R Francis-Dottin (Assistant Headteacher for Years 1-3)	rfrancisdottin@whitchurchps.co.uk			
Mrs K Portou (Assistant Headteacher for Years 4-6)	kportou@whitchurchps.co.uk			
Mrs R Ahmed (Year 1 Leader)	rahmed@whitchurchps.co.uk			

Mrs S Tezel (Year 2 Leader)